Connect

Co ours

A Blue Stamp Travel Game














Instructions

- Before starting the game the colours can be introduced on the back of the game sheet.
- The caller (or teacher) will call out colours in the target language, using the provided list. (You may choose to write them on the board to refer back to.)
- Students cross out all of the circles of the colour as they hear it.
- If they make a line of 4,5,6,7 or 8 they draw a line through the connected colours and tick the box at the bottom of the page.
- If all boxes at the bottom are ticked off, students will raise their hands to claim their win!
- Feel free to keep going for 2nd and 3rd place, this will also enable you to list more colours.
- As a longer variation, you can tell students to mark only one colour circle at a time rather than all of the same colour. (More chance to call out colours)
- Players can also take turns to choose the colour.












Rules

Feel free to add your own rules as you find ways that work best for your classroom, but the game works best with this rule:

• Lines can't overlap, but they can cross. For example, creating an 8 out of the existing 5 (that has already been ticked) is not allowed. Crossing two complete lines is allowed.














Printing Instructions

There are a total of 30 unique cards. Print pages 5 - 64: Portrait, 2 pages per 1 sheet on A4, doublesided (flip on the short edge).

A4 sheets can be cut to A5 each with a colour list and a game card.

Tip: You can laminate the cards or use plastic wallets over the cards so players can use whiteboard markers, wipe and reuse the game cards.



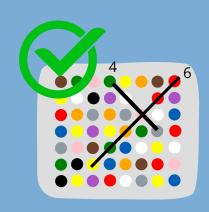



















4? 🔲 5? 🔲 6? 🔲 7? 🥅 8? 🔲



















4? 🔲 5? 🔲 6? 🔲 7? 🥅 8? 🔲













































4? 🔲 5? 🔲 6? 🔲 7? 🥅 8? 🔲



















4? 🔲 5? 🔲 6? 🔲 7? 🥅 8? 🔲













































4? 🔲 5? 🔲 6? 🔲 7? 🥅 8? 🔲


















4? 🔲 5? 🔲 6? 🔲 7? 🥅 8? 🔲










































4? 🔲 5? 🔲 6? 🔲 7? 🥅 8? 🔲

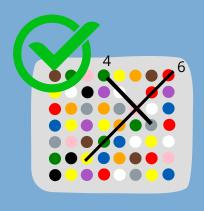

















4? 🔲 5? 🔲 6? 🔲 7? 🥅 8? 🔲










































4? 🔲 5? 🔲 6? 🔲 7? 🥅 8? 🔲

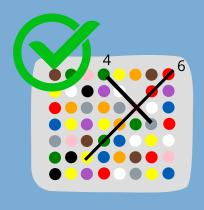
















4? 🔲 5? 🔲 6? 🔲 7? 🥅 8? 🔲










































4? 🔲 5? 🔲 6? 🔲 7? 🥅 8? 🔲


















4? 🔲 5? 🔲 6? 🔲 7? 🥅 8? 🔲










































4? 5? 6? 7? 8?



















4? 🔲 5? 🔲 6? 🔲 7? 🥅 8? 🔲










































4? 🔲 5? 🔲 6? 🔲 7? 🥅 8? 🔲


















4? 🔲 5? 🔲 6? 🔲 7? 🥅 8? 🔲










































4? 🔲 5? 🔲 6? 🔲 7? 🥅 8? 🔲



















4? 🔲 5? 🔲 6? 🔲 7? 🥅 8? 🔲

































